

# **Method of Working Plan**

**Dual Taxilane Project** 

**YMML 2024-3** 

**AFO-AW-PLN-07-0018** 

**Version 1** 

MOWP Approval date	10/07/2024
MOWP Commencement date	02/09/2024
MOWP Expiry	31/03/2025
Works Complete	29/11/2024

Document Number	AFO-AW-PLN-07-0018		
Version Number	Version 1		
Originator	Airfield Operations & Works Coordinator APAM	Date	28/06/2024
Approver	Head of Airfield, APAM	Date	04/07/2024



# **Contents**

Definitions		4
Important Co	ontacts	5
Change Sumi	mary	5
1. Work	s Information	6
1.2.	Project Scope and Affected Aerodrome Facilities	6
1.3.	Works Sequence	6
1.3.1.	. Stage 1	6
1.3.2.	. Stage 2	6
1.3.3.	. Stage 3	7
2. Restr	ictions to Aircraft Operations	7
2.1.	Restrictions by Works Stage	7
2.1.1.	. Stage 1	7
2.1.2.	. Stage 2	8
2.1.3.	. Stage 3	9
2.2.	Weather Conditions	10
2.3.	Airport Emergencies	11
2.4.	NOTAM or Other Change to AIP	11
2.5.	Restoration of Normal Safety Standards	11
2.6.	Restrictions on the Organisation Carrying Out Works	
3. Perso	onnel and Equipment	11
3.1.	Requirement to Vacate the Movement Area	11
3.2.	Working Hours on Site	12
3.3.	Melbourne Airport Operational Policies	12
3.4.	Site Restriction Markings/Lighting	12
3.5.	Access to the Work Site	12
3.6.	Traffic Management Plans	13
3.7.	Marking/Lighting of Vehicles	13
3.8.	Vehicle/Equipment Height Limit	13
3.9.	Speed Limits	13
3.10.	Parking of Private Vehicles	14
3.11.	Control of Works Personnel	14
3.12.	Personal Protective Equipment (PPE)	14
4. Aeroo	dromes Markers, Markings and Lights	15





	4.1.	General	. 15
	4.2.	Lights	. 15
	4.3.	Protection of Electrical Services and Control Cables	. 15
5.	Speci	al Requirements	. 15
	5.1.	Airport Security	. 15
	5.2.	Permits	. 16
	5.2.1.	Permit to Commence Works	. 16
	5.2.2.	Hot Works Permit	. 16
	5.2.3.	Excavation Permit	.16
	5.2.4.	Crane Permit	. 17
	5.2.5.	Electrical Isolation Permit	. 17
	5.3.	Critical obstacles	. 18
	5.3.1.	General Requirements	. 18
	5.3.2.	Height and Location of Critical Obstacles	. 18
	5.4.	Pavement and Cleanliness	. 18
	5.5.	Waste Disposal and Environment Protection	. 18
	5.6.	Explosives	. 19
	5.7.	Dust	. 19
	5.8.	Dumping of fill	. 19
	5.9.	Site sheds and locations	. 19
	5.10.	Food consumption	. 19
	5.11.	Smoking	. 19
	5.12.	Wildlife hazards	. 19
	5.13.	Lime and cement stabilisation	. 20
	5.14.	Completion of Works Inspection	. 20
6.	Admi	nistration	.21
	6.1.	Contractors	.21
	6.2.	Project Manager	.21
	6.3.	Works Organiser	.21
	6.4.	Airfield Operations and Works Coordinator	.21
	6.5.	Works Safety Officer	.21
	6.6.	MOWP Author	.22
7.	Autho	ority	.22
	7.1.	Conduct of Works	22





7	'.2.	Expiry	22
7	'.3.	Variation	22
7	'.4.	Approval	22
8.	Draw	ings	23
8	3.1.	Overview	23
	8.1.1	. Stage 1	24
		. Stage 2	
		. Stage 3	
		Yankee Dual Taxilane Line Marking	
9.		bution List	
		Further Information	
		I UI LIILI IIIIUI IIIULIUI	0

# **Definitions**

Please refer to the <u>Aeronautical Information Package</u> and the <u>CASA Website</u> for commonly used Aviation terms and abbreviations.

For additional definitions specific to Melbourne Airport, please visit <a href="https://www.melbourneairport.com.au/glossary">www.melbourneairport.com.au/glossary</a>.



# **Important Contacts**

Title	Contact phone number	Contact email
Airfield Operations &	+61 417 658 134	leanne.carroll@melair.com.au
Works Coordinators	+61 439 205 103	ronald.butterworth@melair.com.au
		airfieldworkscoordinator@melair.com.au
Melbourne Airport Buildings Approvals Officer	+61 (03) 9297 1310	building.approval@melair.com.au
Fire & Life Safety Leader	N/A	FireImpairments@melair.com.au
Melbourne Airport – Airfield Lighting (Permits)	N/A	airsidepermits@melair.com.au
Melbourne Airport – Engineering and Asset Management	N/A	cablingpermit@melair.com.au
Crane Permits	+61 455 333 889	cranepermits@melair.com.au
Car2	+61 418 335 985	N/A
PROJECT MANAGER Tien Phung DCWC	+61 488 665 979	Tien.phung@dcwc.com.au
WORKS ORGANISER Jarred Williams	+61 431 462 698	jarred.williams@melair.com.au

# **Change Summary**

Version	Date	Change Description
1	24 July 2024	Initial Release



# 1. Works Information

# 1.1. Conditions of this Method of Working Plan

All works must be carried out in accordance with this MOWP.

No changes to the conditions outlined in this Method of Working Plan (MOWP) can be made without the approval of the Airfield Operations and Works Coordinators.

This MOWP must be carried out in conjunction with all Melbourne Airport Operation Policies.

# 1.2. Project Scope and Affected Aerodrome Facilities

In 2015, Melbourne Airport completed the Southern Apron Expansion (SAE) Project. The final development of the SAE Project was cognisant of Melbourne Airport's intentions to provide dual Lane Taxilanes on both Taxilane Yankee and Taxilane Juliet which would facilitate the taxiing of either one Code E aircraft under **tow only** conditions or two Code C aircraft on the same Taxilane. As the existing airside configuration is approaching capacity, enabling simultaneous Code C aircraft operations on the Taxilane will enhance the operational efficiency of aircraft movements in the Southern Precinct.

Please click the link below to the Line Marking drawing Yankee Dual Taxilane Line Marking

### 1.3. Works Sequence

#### 1.3.1. Stage 1

Planned date and time of commencement	2 <sup>nd</sup> September 2024
During this stage	During this stage of work, Juliet Taxilane will be unavailable
Planned date and time of completion of stage	6 <sup>th</sup> September 2024

### 1.3.2. Stage 2

Planned date and time of commencement	9 <sup>th</sup> September 2024
During this stage	During this stage of works, Yankee Taxilane will be unavailable
Planned date and time of completion of stage	29 <sup>th</sup> November 2024



### 1.3.3. Stage 3

Planned date and time of commencement	9 <sup>th</sup> September 2024
During this stage	During this stage of work, the Intersection of Taxilane Yankee and Taxiway Sierra will be unavailable
Planned date and time of completion of stage	29 <sup>th</sup> November 2024

The above work sequence is based on the plan only. The actual date and time of commencement will be advised by a NOTAM, to be issued not less than 48 hours before work commences.

Actual dates and times will also be advised via the release of a Local Works Plan to affected stakeholders and will be updated to aircraft operators via the Aeronautical Information Publication including AIP-SUP, AIC, and NOTAM.

# 2. Restrictions to Aircraft Operations

# 2.1. Restrictions by Works Stage

#### 2.1.1. Stage 1

Stage 1	
Description of works	Works on Taxilane Juliet will involve, visual aid maintenance and electrical works for the provision of two new Code E Parking positions on the south side of the Golf Pier.
Scheduled start date	2 <sup>nd</sup> September 2024
Scheduled end date	6 <sup>th</sup> September 2024
Restrictions: Manoeuvring Area	
Runways	N/A
Taxiways	N/A
Taxilane	Juliet Taxilane will be unavailable
Aircraft type restrictions	N/A



Stage 1	
NOTAM	(A)MELBOURNE (B) (START DATE) (C) (FINISH DATE)  (E)MOWP YMML 2024/3 STAGE 1  TAXILANE J CLSD DUE TO WIP
Remarks (details of any special restrictions and the requirements for the issue of NOTAMs)	Bays impacted: Aircraft can be parked on the following bays but cannot be moved until the area is reopened H1, H1A, H1B, H2, H2A G42, G44, G46, G48 will require closures, only 2 bays will be closed concurrently.  US Cones to be placed in line with G48 lead in line  During these works, Engine Ground Runs will not be available on impacted bays.  TDP Not Available J4
Drawing	Stage 1
ATC Lighting Control	Stage T84

# 2.1.2. Stage 2

Stage 2		
Description of works	<ul> <li>Works on Taxilane will involve, visual aid maintenance, line marking, and electrical works to provide Dual Code C Taxilanes including the</li> <li>Installation of new dual Code C centrelines (APN 8, APN 9)</li> <li>Installation of new airfield ground lighting canisters and AGL fittings</li> <li>removal of existing Code E centreline</li> <li>realignment of the airside north side of Pier G</li> </ul>	
Scheduled start date	9 <sup>th</sup> September 2024	
Scheduled end date	29 <sup>th</sup> November 2024	
Restrictions: Manoeuvring Area		
Runways	N/A	
Taxiways	N/A	



Stage 2	
Taxilane	Taxilane Yankee is not available
Aircraft type restrictions	N/A
NOTAM	(A)MELBOURNE (B) (START DATE) (C) (FINISH DATE) (E)MOWP YMML 2024/3 STAGE 2 TAXILANE Y CLSD DUE TO WIP
Remarks (details of any special restrictions and the requirements for the issue of NOTAMs)	Bays impacted: Aircraft can be parked on the following bays but cannot be <b>moved</b> until the area is reopened F12, F14, F16, F18, F20, G41, G41A, G43, G45, G45A, G47, and G49  During work, engine ground runs will not be available on impacted bays.  TDP Not Available Y3  There will be an overlap of Stages 2 and 3
Drawing	Stage 2
ATC Lighting Control	T83

# 2.1.3. Stage 3

Stage 3		
Description of works	Works on the Intersection of Taxilane Yankee and Taxiway Sierra will involve, visual aid maintenance, line marking, and electrical works and will provide dual Code C Taxilanes including	
	<ul> <li>Installation of new dual Code C centrelines (APN 8, APN 9)</li> <li>Installation of new airfield ground lighting canisters and AGL fittings</li> </ul>	
	<ul> <li>removal of existing Code E centreline</li> <li>realignment of the airside north side of Pier G</li> <li>provide new movement area guidance signs (MAGS)</li> </ul>	
Scheduled start date	9 <sup>th</sup> September 2024	
Scheduled end date	29 <sup>th</sup> November 2024	



Stage 3		
Restrictions: Manoeuvring Area		
Runways	N/A	
Taxiways	Taxiway Yankee between Taxiway Alpha and Taxilane Yankee, is not available.	
Aircraft type restrictions	N/A	
NOTAM	(A)MELBOURNE (B) (START DATE) (C) (FINISH DATE) MOWP YMML 2024/3 STAGE 3 TWY Y BTN THE IHP WEST OF TWY S AND TAXILANE Y CLSD DUE TO WIP	
Remarks (details of any special restrictions and the requirements for the issue of NOTAMs)	Bays impacted: Aircraft can be parked on the following bays but cannot be moved until the area is reopened F12, F14, F16, F18, F20, F22, F22A, F22B, G41, G41A G43, G45, G45A, G47, G49.  During work, engine ground runs will not be available on impacted bays.  TDP Not Available Y3, Y2, Y1, S11 and S14	
Drawing	Stage 3	
ATC Lighting Control	Stage T64	

# 2.2. Weather Conditions

Works will not be permitted on the manoeuvring area, or in areas the Senior Airside Safety Officer (Car2) believes to be unsafe, when:

- 1. Low Visibility Procedures are in force; or
- 2. Other weather conditions cause Car2, in conjunction with ATC, to determine the works would be unsafe or affect airport operations.

Low Visibility Procedures must be in force when:

- a) The cloud ceiling is at or below the CAT I minima for the runway being used; or
- b) Runway Visual Range (RVR) is at or below 550m (or visibility at or below 800m when RVR not available).

When implementing LVP, Melbourne Tower will notify:

- a) The Senior Airside Safety Officer
- b) Service Desk Airway; and
- c) Operations Manager (OM) Systems Supervisor (SS)



ATC will then declare "Low Visibility Procedures in Force" on the Automated Terminal Information Service (ATIS).

Works may be postponed, limited, or cancelled subject to the prevailing weather conditions.

If a NOTAM is required to be cancelled or amended due to weather conditions, a new NOTAM may be issued at short notice to activate another stage of the MOWP and minimise impact to aircraft operations.

# 2.3. Airport Emergencies

Under certain emergency situations, access to the airside of the airport including the work site will not be allowed.

Due to the unpredictable nature of emergency situations, it is not possible to give advance warning of these occurrences. Local Standby situations do not require the works party to vacate the airside.

# 2.4. NOTAM or Other Change to AIP

Melbourne Airport will issue a NOTAM or other required change to the AIP (i.e. AIP-SUP or AIC) prior to the commencement of the works. Refer to the <u>Restrictions by Works Stage</u> section for the draft wording.

**Note**: For works affecting the Instrument Landing System (ILS), Airservices are responsible for issuing a NOTAM to activate/deactivate the ILS.

### 2.5. Restoration of Normal Safety Standards

All works undertaken in the stages of this MOWP specified in Section  $\underline{2.1}$  will require the partial closure of the Manoeuvring area. These closed areas will not be available for aircraft operations until works have been completed, inspected and declared serviceable as specified in Section  $\underline{5.14}$ .

# 2.6. Restrictions on the Organisation Carrying Out Works

Organisations carrying out aerodrome works must do so in accordance with this MOWP, especially sections **Error! Not a valid bookmark self-reference.** and

<u>Aerodromes Markers, Markings and</u> Lights. The Airside Works Safety Policy must also be adhered to, particularly section 5.8 – Lighting of the Works Area.

# 3. Personnel and Equipment

### 3.1. Requirement to Vacate the Movement Area

Personnel and equipment will be required to vacate the movement area during certain weather conditions (refer Section 2.2) and in the event of an airport emergency (refer Section 2.3).



# 3.2. Working Hours on Site

Works will be conducted at all hours of the day as agreed by Melbourne Airport to minimise disruption to operations.

# 3.3. Melbourne Airport Operational Policies

At all times the contractor must abide by Melbourne Airport's operational policies which include but are not limited to:

- Airside Works Safety Policy
- Drug and Alcohol Management Plan
- Airside Vehicle Control Handbook

All operational policies are available on the Melbourne Airport website.

# 3.4. Site Restriction Markings/Lighting

Melbourne Airport may request the contractor to define the Site Restricted area (SRA).

The SRA is to be defined by either:

- 900mm or 300mm high red/white-water barriers
- A continuous line of witches' hat, or
- Other visual aids (markers, markers or lights) as approved by the Airfield Operations Works Coordinator or delegate.

Yellow warning lights may be requested to be used to define the area during night works. Red lights may also be requested to be placed around hazards within the work area.

The works party, including all works vehicles that are not appropriately lit or approved under the Melbourne Airport Standard Blanket Clearance are not permitted to move outside the works area without the approval of the Works Safety Officer.

#### 3.5. Access to the Work Site

Access to the work sites for all vehicles and deliveries will be via the access gates as shown on the attached plans. No vehicle will be allowed access or egress through any other gate except as approved by the Airfield Operations and Works Coordinators.

Vehicles and plant moving between the access gate and the work site must follow the route specified on the attached plan under the escort of an escort vehicle unless otherwise approved by Airfield Operations.

Delivery vehicles moving to and from the work site will be issued with a temporary pass at the access gate.

Vehicles that frequently gain access to airside must apply for a permanent Airside Vehicle Permit (Authority to Use Airside).



Contractors who do not hold an Airside Drivers Authority (ADA) will need to be escorted from the access gate to the works site.

# 3.6. Traffic Management Plans

A Traffic Management Plan (TMP) must be submitted to the Airfield Operations and Works Coordinator in the event any works have an impact on any airside roads including Apron Service Road, Airside Road or Perimeter Road.

# 3.7. Marking/Lighting of Vehicles

Vehicles accessing the site will be required to have signs that clearly identify the vehicle as belonging to that company (an A4 size sign should be taken as a guide) and be issued with an Authority to Use Airside (AUA).

Additionally, all vehicles while operating airside will be required to have fitted an amber beacon which is visible 360 degrees of the vehicle and must be visible up to 200 meters from the vehicle in normal daylight conditions.

Please refer to the <u>Airside Vehicle Control Handbook</u> on the Melbourne Airport website for more information.

# 3.8. Vehicle/Equipment Height Limit

No vehicle or other item of plant over 5 metres high may be used at the works site without authority from the Airfield Operations and Works Coordinator. Works parties must comply with any other associated requirements in the Melbourne Airport Manual, including the associated Obstacle Restriction Area instrument as detailed in Height and Location of Critical Obstacles.

The western track between Gates 11 and 8 will remain usable in all conditions except LVO with the two following restrictions:

- vehicle heights on this section of roadway are not to exceed 4m; and
- vehicles are not permitted to stop on this roadway section at any time.

If either of the two conditions cannot be achieved, this section of road cannot be used without tower approval as the integrity of the ILS may be affected.

### 3.9. Speed Limits

Maximum speed limits apply as follows:

A 10km/h speed limit applies:

- Around or under buildings (Airside Road, Concourse Road, Freight Service Road)
- Apron area within 15 metres of an aircraft



### A 15km/h speed limit applies:

• Apron area not within 15 metres of an aircraft and not under or around buildings

A speed limit of 15km/h for tugs and 25km/h for all other vehicles applies to:

- Roadway from Gate 27 to south of Bay H2 (Airside Access Road)
- Roadway from maintenance bases and the rest of the airfield (Maintenance Road)
- Roadway from Gate 27 to G.S.E maintenance precinct (Airside Access Road)

#### A 40 km/h speed limit applies:

On taxiways

#### A 60km/h speed limit applies:

• On the Perimeter Road unless otherwise signposted

Breaches of the speed limit will result in issuance of a Penalty Infringement Notice (PIN) or refusal of access to the driver and vehicle involved.

# 3.10. Parking of Private Vehicles

Only vehicles and plant engaged in the works will be permitted at the works site. All other vehicles must be parked at a site pre-arranged with the Project Manager. All vehicles must be returned to the nominated compound at the completion of each day/night works.

#### 3.11. Control of Works Personnel

All personnel associated with the work will always be bound by the directions of the Works Safety Officer with respect to operational safety matters.

# 3.12. Personal Protective Equipment (PPE)

The following PPE must be worn by all personnel airside:

- Hearing Protection
- Dayglow yellow High-Vis clothing or dayglow yellow High-Vis vest
- Eye and Skin protection is to be worn in reference to the prevailing weather conditions
- Safety shoes must always be worn on works sites
- Hard Hats are required to be worn on work sites

Refer to the Melbourne Airport <u>Pedestrian Safety Policy</u> for further information.



# 4. Aerodromes Markers, Markings and Lights

#### 4.1. General

Melbourne Airport shall mark the unserviceable operational area and install unserviceability markers and markings during the works as per the attached plans.

Closed portions of the manoeuvring area will be marked by red and white unserviceability markers during the day, and red unserviceability lights at night, in accordance with the CASR Part 139 Manual of Standards (MOS).

# 4.2. Lights

All lighting within and directly leading into the closed portion of Manoeuvring area will be obscured or extinguished.

The closed taxiway is marked with unserviceability cones that will be placed on the Intermediate Holding Position (IHP) at 3m spacing unless otherwise stated in the Local Works Plan (LWP).

This is supplemented by red lights at 3m spacing across the taxiway at night or in poor visibility. The taxiway centreline lights within the closed portion of the taxiway and taxiway lights leading into the closed portion are extinguished or covered during the works. Where possible MAG signs are maintained to assist pilots and works parties in situational awareness.

#### 4.3. Protection of Electrical Services and Control Cables

The contractor, before the commencement of any works, will confirm the location of all underground services. This check is usually done in conjunction with the issuing of a Permit to Commence Works (PERCOW) and prevents damage to any airport services.

An excavation permit must also be obtained prior to the commencement of any excavation works that penetrate the ground surface. Refer

Excavation Permit.

# 5. Special Requirements

# **5.1.** Airport Security

Aviation Security Identification Cards (ASIC) must be obtained for all personnel associated with airside works. Melbourne Airport will issue an ASIC on application by the contractor. Applications must be made at least **6 weeks** in advance.

Once issued the ASIC must be worn and always displayed on the outside of all clothing, at waist height or above, on the front or side of the person's body and with the front face of the card clearly visible whilst working on the airside of the airport.



Where contractors have applied for but not yet received their ASIC, or are itinerant short-term visitors to the worksite, Visitor Identification Cards (VIC) may be utilised in place of an ASIC. A VIC cannot be held for more than 28 days within a 12-month rolling timeframe. An ASIC Holder must be present in supervision of the VIC holder at all times whilst airside.

#### 5.2. Permits

#### **5.2.1.** Permit to Commence Works

This MOWP is **not** an approval to commence works.

Before works may commence, the contractor must obtain a Permit to Commence Works (PERCOW) from the <u>Melbourne Airport Buildings Approvals Officer</u>. Please email the Building Approvals Officer should you require any further information.

#### 5.2.2. Hot Works Permit

The contractor must obtain a Hot Works Permit from the Works Safety Officer prior to undertaking any oxy cutting, welding, or grinding on the airside of the airport.

A Hot Works Permit will be issued only when all Melbourne Airport safety requirements are met. For example, including but not limited to:

- the site is clean and free of all combustible material within 10m of works.
- a spark resistant solid hoarding is placed around the site.
- 2 x nine litre fire extinguishers are on site.
- A fire blanket (size of 3m square minimum) is on site.
- A "spotter" is in attendance for the duration of hot works.
- There are no refuelling aircraft or aircraft fuel vents in the vicinity of at least 50m for the duration of the permit.

When satisfied that all these conditions are being met a permit will be issued.

The permit is valid for a period of a maximum of one day and if works are to resume the next day a new permit is required.

**Note**: The permit only covers the location specified in the application. If the works move to another location a new permit is required.

Applications for Hot Works Permits within 5m of the building drip line will require approval from the <u>Fire & Life Safety Leader</u>.

Permits will not be issued on days of a total fire ban.

#### **5.2.3.** Excavation Permit

The contractor, before the commencement of any works, will lodge a dial before you dig (DBYD) job through the DBYD website. Once the Melbourne Airport drawing is received, the excavation area is



to be highlighted clearly with a description of works. The contractor will confirm the location of all underground services by an independent service locator.

An excavation permit must be obtained from <u>Melbourne Airport – Airfield Lighting</u> at least 5 business days prior to any excavation works that penetrate the ground surface with the documents below included in the application:

- Copy of the PERCOW
- Independent Service locators Certificate
- DBYD service drawings of the works area with the works area clearly marked.

#### 5.2.4. Crane Permit

A permit must be obtained prior to the erection of any crane on the airport

Applications for approval must be sent to <u>Airfield Support</u> a minimum of **5 working days prior** to the crane lift including the following information:

- The proposed location of the lift activity (street address, MGA or AMG co-ordinates)
- A site locality plan (i.e. Aerial Photo Extract)
- Crane maximum height (AHD or m above ground level)
- Date, time, and duration of activity
- Work description and
- Contact details of Site supervisor and applicant

An email confirming approval will be sent to the applicant prior to the crane lift.

For equipment that is likely to penetrate Melbourne Airport Airspace, **12 weeks** notification is required.

#### 5.2.5. Electrical Isolation Permit

Any work on or near electrical cables will require an electrical isolation permit.

Requests for isolations regarding Airfield Lighting and High Mast Lights should be sent to <u>Melbourne</u> <u>Airport – Airfield Lighting (Permits)</u> at least 24 hours prior to the commencement of the activity with a list of the circuits required for isolation.

The contractor must supply a licensed electrician to carry out isolations (Lock out Tag out) with a Melbourne Airport Airfield Lighting Officer. Upon completion of the isolation procedures, an isolation permit will be issued.

For all other electrical isolations please contact <u>Melbourne Airport – Engineering and Asset</u> Management.



### 5.3. Critical obstacles

#### 5.3.1. General Requirements

Melbourne Airport's Prescribed Airspace cannot be penetrated without the relevant approvals. Refer <u>Crane Permit</u>.

Unless specifically approved, plant/vehicle or equipment cannot exceed a maximum height of **5 metres** within the closed area.

**Note:** This limit is only applicable in locations where the Melbourne Airport's Prescribed Airspace will **not** be penetrated.

#### 5.3.2. Height and Location of Critical Obstacles

For works within the Obstacle Restricted Area (ORA), works activities will comply with the Instrument of Approval number: CASA.ANAA.0101.2 issued from CASA on 19 February 2019. This instrument is maintained in the Melbourne Airport Manual.

These conditions will be communicated to the Works Safety Officer via the Airfield Operations Manager and to works parties via a contractor instruction.

# 5.4. Pavement and Cleanliness

The contractor is to ensure that runways and taxiways used or crossed during the works are kept clean and free of debris.

A sweeper (no steel brushes), approved by the Airfield Operations and Works Coordinator, is always to be kept on call whilst works are in progress.

Areas within the works site must also be free of Foreign Object Debris (FOD).

No trench within the runway or taxiway strip may be left open, unattended or unprotected at the completion of each day/night works without prior approval of the Airfield Operations and Works Coordinator.

Any approved open excavations within the works area must be covered with heavy duty steel plates and defined by either 900mm or 300mm red and white half-filled water barriers and/or red lights.

# **5.5.** Waste Disposal and Environment Protection

Any putrescible waste generated at the site is to be placed in secure, covered rubbish bins and removed from the airport at the end of each working day.

The contractor must ensure that all other waste is contained within the site and not free to blow around the airport. Builder's waste must be removed well clear of the movement area to a site directed by the Works Safety Officer and the Melbourne Airport Environment Manager.



The contractor must comply with all environmental controls as specified in the Construction Environment Management Plan provided by the contractor and endorsed by the Melbourne Airport Environment Manager or delegate.

Please refer to the Melbourne Airport Environmental Management Plan which can be found on the Melbourne Airport <u>website</u>.

## 5.6. Explosives

No explosives or explosive power tools may be used on the airport without prior approval of the Airfield Operations and Works Coordinators.

#### **5.7.** Dust

Dust must be kept to a minimum and excavated areas must be constantly watered in windy conditions.

# 5.8. Dumping of fill

Fill must be transported from the site to landside and dumped in an area approved by the Melbourne Airport Environment Team and the Airfield Operations and Works Coordinators.

#### 5.9. Site sheds and locations

Site shed locations that have any impact on the airlines staging or storage area must be approved by the Airfield Operations and Works Coordinators.

### **5.10.** Food consumption

Due to wildlife the consumption of any food whilst airside should be contained within a vehicle, or an approved sealed site shed (at no stage should food be consumed outside in open areas).

### 5.11. Smoking

Smoking or the use of e-cigarettes and vapes is strictly prohibited anywhere on the airside, including the works site, any buildings and vehicles.

### 5.12. Wildlife hazards

The contractor is to monitor all work sites for increased wildlife activity. In the event of an increase in wildlife activity, the contractor is to notify Car2 and the Airfield Operations Manager immediately. All precautions are to be taken to minimise this risk.

To limit the risk of wildlife activity on the airfield, restrictions apply to eating airside. Eating is restricted to inside enclosed areas only. Any food scraps must be disposed of correctly in suitable



bins to prevent attracting wildlife. Any bins used to dispose of food scraps must be emptied daily. Food vans are not permitted on the airfield.

Wildlife hazards must be reported immediately to the WSO assigned to the site or if unavailable, to the <u>Car2</u>. Wildlife hazard management is be handled in accordance with the Melbourne Airport Airside Operational Safety Policy –Wildlife Hazard Management. This document is available on the Melbourne Airport website.

#### 5.13. Lime and cement stabilisation

Lime and cement spreading is not allowed to take place during the following conditions:

- in winds greater than 5 knots
- if the wind is blowing towards the terminal
- if the wind is blowing towards critical operational areas such as an active apron, TWY or RWY system

The contractor will employ additional measures to minimise the escape of dust from the site. It is preferable that contractors undertake the spreading of lime and cement dust at early morning/dusk hours to minimie impacts on airfield operations. Approval must be obtained during the project planning from the Airfield Operations Manager. An approval must be obtained prior to any spreading on the day from Car2.

# **5.14.** Completion of Works Inspection

On completion of the works (if applicable) the contractor is to return the area to a serviceable and compliant standard and to the satisfaction of the Car2.

Car2 must conduct a thorough inspection prior to reopening the area to ensure that the area is serviceable and compliant.

All facilities, markers and markings are to be carefully checked to ensure that they comply with the CASA standards. Special attention must be paid to markers and/or markings/lighting that may have been obliterated or obscured by the works party.

On completion of each stage of the works, the contractor is to:

- Clean up the area to the satisfaction of the Airfield Operations and Works Coordinator and/or Car2
- Rectify any pavement damage to the satisfaction of the Airfield Civil Maintenance Manager
- Remove all building rubbish, excess materials and construction plant from the site

A joint inspection involving the Airfield Lighting Maintenance Manager, Airfield Facilities and Technical Manager, Airfield Civil Maintenance Manager, Airfield Operations and Works Coordinator, and the Airfield Operations Manager may be conducted before the works area is deemed to be completed.



## 6. Administration

#### 6.1. Contractors

The work is being carried out by Melbourne Airport staff and contractors employed by Melbourne Airport.

# **6.2.** Project Manager

The Project Manager will be Tien Phung +61 488 665 979

All questions relating to the technical aspect of this project should be directed to the Project Manager.

**Note**: The Project Manager may change throughout these stages of works with any changes broadcast via the Local Works Plan.

# 6.3. Works Organiser

The Works Organiser will be Jarred Williams +61 431 462 698

All questions relating to the practical aspect of this project should be directed to the Works Organiser.

**Note**: The Works Organiser may change throughout these stages of works with any changes broadcast via the Local Works Plan.

### 6.4. Airfield Operations and Works Coordinator

The Melbourne Airport Airfield Operations and Works Coordinator will be either Mrs Leanne Carroll or Mr Ron Butterworth.

Any queries about the conditions contained in this MOWP or the effect of the works on aircraft operations should be directed to the Airfield Operations and Works Coordinator.

## 6.5. Works Safety Officer

The Senior Airside Safety Officer (Car 2) will be the nominated Senior Works Safety Officer to look after the works. Car 2 is contactable 24/7 on 0418 335 985.

The Senior Works Safety Officer may be supported by one or a team of Works Safety Officers which may delegate some or all of the specified responsibilities.

The Senior Works Safety Officer will be responsible for the operational safety of the works including the opening and closing of the works areas.

The Works Safety Officer performs the responsibilities as specified in the CASR Part 139 MOS and as required for these works.



### 6.6. MOWP Author

This MOWP has been written by:

Leanne Carroll

Airfield Operations and Works Coordinator Melbourne Airport

# 7. Authority

### 7.1. Conduct of Works

All works must be carried out in accordance with the MOWP.

# 7.2. Expiry

This MOWP will expire on 31/03/2025 unless otherwise amended or extended.

### 7.3. Variation

The approval of the Airfield Operations and Works Coordinator must be obtained before any variation is made to this MOWP or associated NOTAM. Verbal approvals are to be confirmed in writing at the earliest opportunity.

# 7.4. Approval

This MOWP has been checked and concurred with by Airservices Australia, major airline operators, and internally within Melbourne Airport.

The MOWP is issued by Melbourne Airport in accordance with the CASR Part 139 MOS – Aerodrome Chapter 16 Method of Working Plans issued by the Civil Aviation Safety Authority.

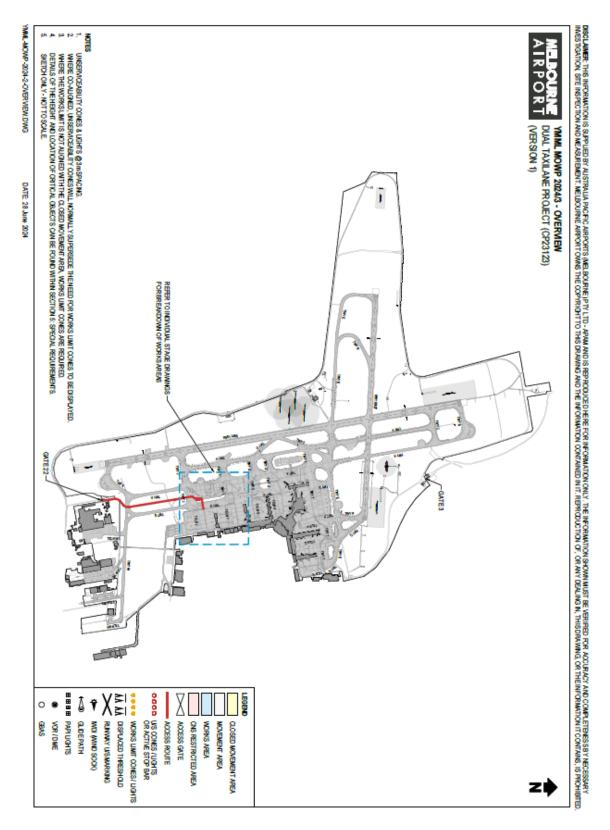
The Head of Airfield has authorised this MOWP as delegated in writing by the Accountable Manager for Melbourne Airport, as identified in the Melbourne Airport Manual.

Mark Wilson
Head of Airfield



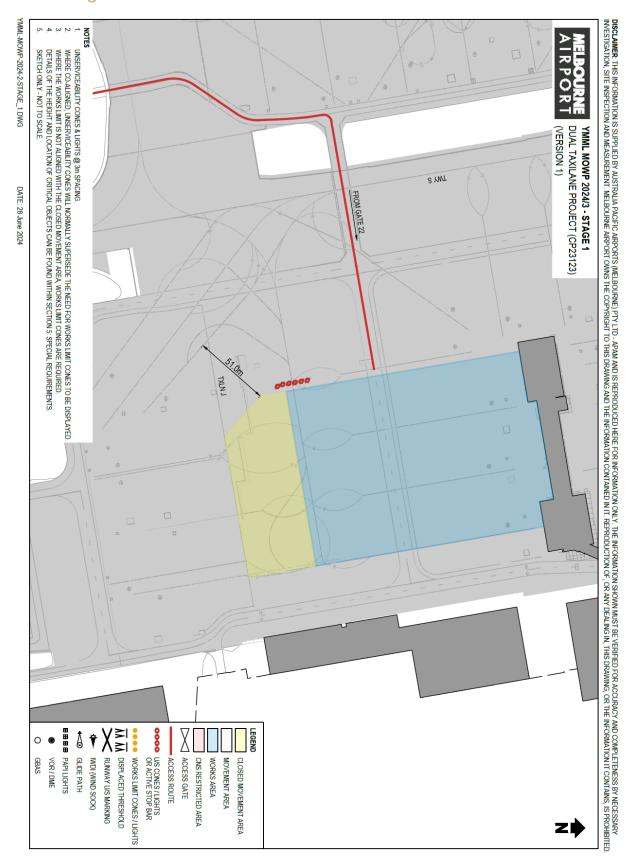
# 8. Drawings

# 8.1. Overview



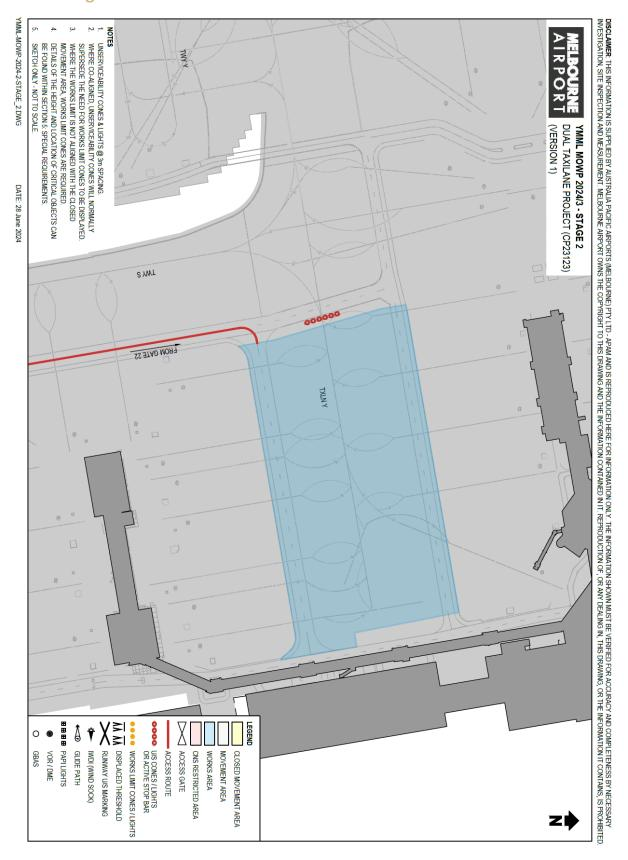


# 8.1.1. Stage 1



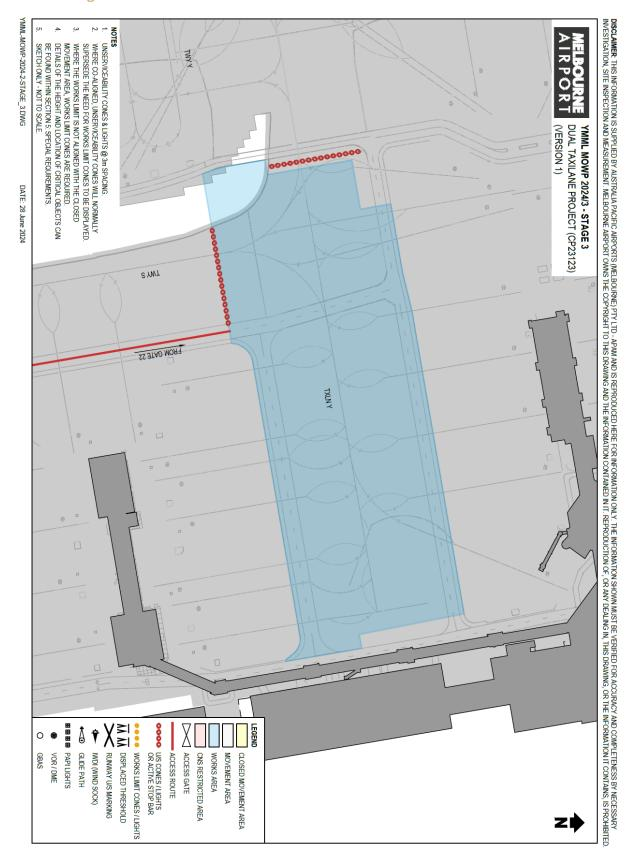


# 8.1.2. Stage 2



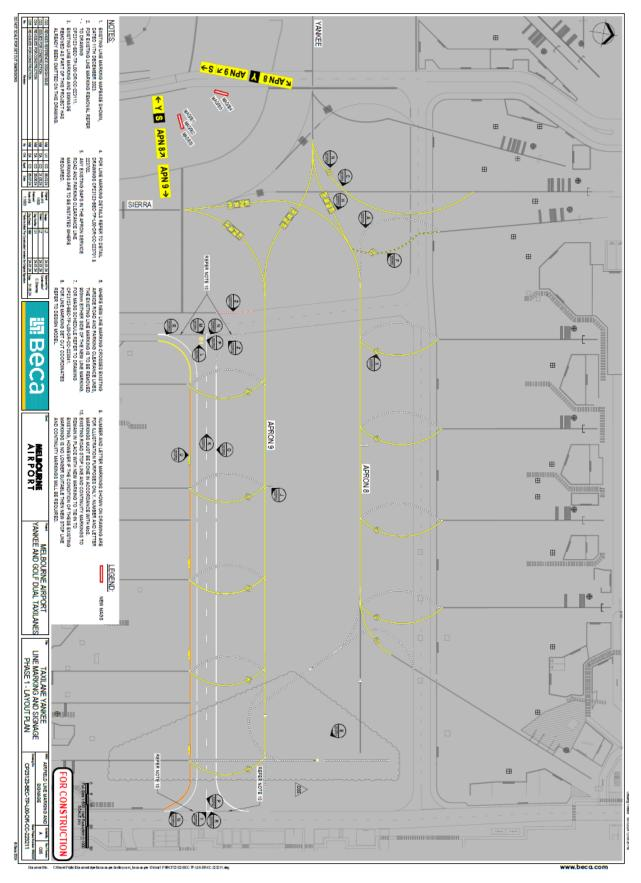


### 8.1.3. Stage 3





# 8.1.4. Yankee Dual Taxilane Line Marking





# 9. Distribution List

This MOWP will be distributed to the organisations and agencies listed below:

Air Canada	Essendon Fields	Qatar Airways
Air China	Etihad Airways	Rex Airlines
Air India	Express Freighters Australia	Royal Brunei Airlines
Air New Zealand	Fiji Airways	Scoot
Air North	Garuda Indonesia	Sharp Airlines
Air Vanuatu	Hainan Airlines	Sichuan Airlines
AirAsia X	Heston MRO	Singapore Airlines
AirCalin	ISS Security	Skytanking
Airservices Australia	Japan Airlines	Skytraders
Airwork Flight Operations	Jepperson Australia	Skywest Airlines
Asiana Airlines	Jet City	SriLankan Airlines
ASL Airlines	Jetstar	Tasman Cargo
Atlas Air	Kalitta	Team Global Express
Batik Air	Latam	Texelair
Beijing Capital Airlines	Link Airways	Thai Airways International
Bureau of Meteorology	Lufthansa Flight Navigation	Tianjin Airlines
Cathay Pacific	Malaysia Airlines	Turkish Airlines
Cebu Pacific	Melbourne Airport Precinct	United Airlines
China Airlines	Melbourne Airport	Victorian Police Air Wing
China Eastern Airlines	Menzies Aviation Group	Vietjet
China Southern Airlines	Pel Air	Vietnam Airlines
Civil Aviation Safety Authority	Phillippine Airlines	Virgin Australia
Department of Defence	Polar Air Cargo	Viva Energy
Dnata	Qantas Airways	Xiamen Airlines
Emirates	Qantas Link	

The distribution list for this MOWP is maintained by the Airfield Operations and Works Coordinator

# 9.1. Further Information

For further information with regards to this **Method of Working Plan**, please contact:

<u>Airfield Operations & Works Coordinators</u>